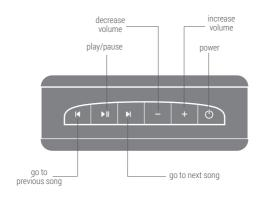


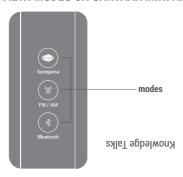


# CARVAAN MA — mini — USER MANUAL

#### TOP VIEW: BUTTONS ON CARVAAN MINI ART OF LIVING



#### LEFT SIDE VIEW: MODES ON CARVAAN MINI ART OF LIVING



To choose a mode, press the corresponding mode button on the unit

#### SAREGAMA

Saregama Mode has 35 Meditations, 45 Knowledge Talks, 300 Bhajans, 25 Chants & Stotrams divided in 8 categories. For the complete list of categories, go to page 8

To go to the next/ previous category, press the next/ previous buttons respectively for 3-4 seconds.

This is the default mode on first power on/reset.

#### FM/AM\*

Listen to local FM/ AM stations.

To tune to FM, press FM/AM mode button

To tune to AM, press FM/AM mode button again

To tune to AM from any other mode, press FM/AM mode button twice

\*AM station will play as per broadcast timings



To auto tune FM/AM stations, follow the steps:

Step 1: Press play/pause button for 5 seconds

Step 2: Searching for all FM/AM signals will start. You will hear a searching sound and each FM/AM station will play for approx. 3-4 seconds till all stations are tuned.

Step 3: Press next/ previous button to go to next/previous station FM frequency: 87.5 to 108 MHZ; AM frequency: 520 to 1710 KHZ

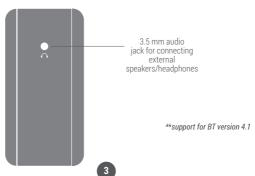
Note: It is recommended that you do not put the unit on charge while listening to FM/AM as it will interrupt the signal

For detailed process to auto tune FM/AM stations, refer to the insert in the box

#### **BLUETOOTH\*\***

Pair your mobile phone/ tablet with Carvaan Mini Art of Living. Enjoy songs stored on your personal device on Carvaan Mini Art of Living speakers

# **RIGHT SIDE VIEW: AUX OUT**



# FRONT VIEW: STATUS LIGHT

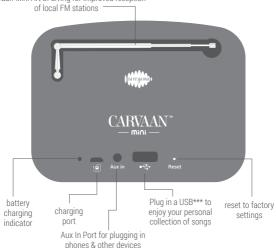


When you turn on Carvaan Mini Art of Living you will be able to see a light on the front of the unit. This light indicates the status as follows:

- i. When the blue light is steady, it indicates that a song has been paused
- ii. When the blue light blinks, it indicates that the battery is very low. Please connect the unit to a power source to charge it

## BACK VIEW: PORTS ON CARVAAN MINI ART OF LIVING

Pull out the antenna from the back panel of Carvaan Mini Art of Living for improved reception





Micro USB to USB charging cable Frequency: 50 Hz for input and 5V 1A for output

Full battery charge time 1-2 hours Battery usage: Approximately 4-5 hours once the battery is fully charged

#### SAFETY HANDLING

#### 1. CARE FOR PRODUCT

- a. Keep Carvaan Mini Art of Living away from dust and excessive heat (heat registers, stoves etc.)
- b. Prevent spillage of water or any other liquid as this can cause failure of Carvaan Mini Art of Living or could prove to be a potential fire hazard
- c. Clean the unit with a dry cloth only
- d. Do not walk on or pinch the power cord close to the plug
- e. Do not immerse Carvaan Mini Art of Living into water

#### 2. CARE FOR BATTERY

- a. Do not expose the battery to heat sources greater than 60°C
- B. Recycle or dispose the battery when essential. Please ensure proper battery handling and disposal methods
- c. Do not subject the battery pack to a mechanical shock

- d. In the event of a battery leak, do not allow the liquid to come in contact with the skin or eyes. If contact has been made, wash the affected area with water and seek medical
- e. For prolonging battery life, avoid discharging the battery completely

#### 3. OTHERS

- a. Use attachments / accessories as specified by the manufacturer
- b. Please contact an authorized service center for any repair/ servicing requirements or call the toll free no. 1800-102-7799
- Waste electrical products should not be disposed of with household waste. Please follow disposal and recycling instructions issued by the concerned local authority.

# WARRANTY OVERVIEW

Carvaan Mini Art of Living comes with a 6 months Warranty on all parts, excluding accessories. This includes servicing/ repair or replacement of damaged parts.

The warranty does not apply and does not cover the following:

- Liability for loss of data/content loaded in the product due to misuse or tampering
- Damage caused due to force majeure events; events caused by fire, water, electrical disturbances etc.; events beyond the control of Saregama; acts of negligence or mishandling; usage for commercial, business, industrial, educational or rental purposes

### **WARRANTY TYPE**

Carry-in Warranty service requires that the Product be brought by the Customer, at his/her sole cost and responsibility, to the Authorized Dealers along with the original invoice.

# **IMPORTANT LINKS**

Song list download:

www.saregama.com/carvaanmini/aol/songlist
Detailed Warranty:

www.saregama.com/carvaanmini/aol/warranty

# LIST OF CATEGORIES IN SAREGAMA MODE

a. Krishna Bhajans e. Meditations in English

b. Shiva Bhajans f. Meditations in Hindi

c. Devi Bhajans g. Chants & Stotrams

d. Guru Bhajans h. Knowledge Talks

# **WARRANTY CARD**

Customer's Name:
Product Serial No.:
Date of Purchase:
Expiry Date:
I accept the terms and conditions of the warranty.
Retailer's Name:
Retailer's Signature/Seal:
Customer's Signature