

IDA in Focus

IDA21 Scorecard:

A More Effective Way to Measure IDA's Results

May 7th, 2024



NEW VISION & MISSION

"Creating a world free of poverty – on a livable planet."

NEW SCORECARD

For the first time ever, we will have a unified Scorecard for IDA, IBRD, IFC, and MIGA. Results can be customized by institution, enabling an IDA only view of the data.

FINANCING MODEL

NEW PLAYBOOK

"This scorecard will be our yardstick of accountability and a guidepost that our teams can rally around and work toward." Remarks by World Bank Group President Ajay Banga at the 2023 Annual Meetings Plenary



The IDA21 Scorecard has four building blocks: vision, client context, WBG results indicators, and results narratives

VISION

OUR VISION IS A WORLD FREE OF POVERTY ON A LIVABLE PLANET

Aspiration



PEOPLE

Global population headcount living in poverty (at \$2.15/day and \$6.85/day)

PROSPERITY



Global average income shortfall from a prosperity standard of \$25/day

Number of countries with high inequality

PLANET

Global greenhouse gas emissions

(gigatons of CO₂ equivalent)

Millions of people highly vulnerable to climate risks globally *




Millions of hectares of healthy terrestrial ecosystems globally *

Millions of people facing food and nutrition insecurity globally

Percentage of people with access to basic drinking water, sanitation services, and hygiene globally

THE SCORECARD CAPTURES THE CORE OF WHAT IDA21 WILL DO









The IDA21 Scorecard builds on lessons from the RMS and feedback from IDA Partners

Learning from IDA

IDA RMS has progressively increased its outcome-orientation, with 70 percent of IDA20 indicators focused on outcomes.*

Enhancing the focus on **OUTCOMES**

IDA Scorecard is...

Organized thematically with 100 percent of indicators focused on outcomes.*

Since IDA17, the RMS has gradually expanded FCS and sex disaggregation. For the first time, IDA20 published methodology notes for all indicators.



More transparency for true **ACCOUNTABILITY**

Provides more disaggregation, more robust methodologies, and transparent underlying data on a dedicated IDA platform. For the first time, methods will be published in a reproduceable form, enabling replication of results calculations.

IDA Partners requested that IDA21's overarching theme emphasize scale and ambition **for impact.**



MANAGING with results-driven insights

Tracks the stock of anticipated and results achieved, enabling the Scorecard to serve as both a reporting and a management tool.





IDA21 will measure results across 15 outcome areas, covering the most pressing challenges IDA countries face

Aligned with the SDGs





The Scorecard aligns with the IDA21 policy framework, with indicators for all focus areas and lenses¹

FOCUS AREAS











LENSES



Better Lives for People in Fragility, Conflict, and Violence









IDA21 will go further in measuring results that improve people's well being

IDA20 RMS IDA21 SCORECARD



People provided with access to improved water sources

Raising the bar on QUALITY



People provided with water, sanitation, and hygiene, of which (%) is **safely managed**



People provided with enhanced **access** to financial services

From access to USE



Millions of people and businesses using financial services, of which (%) are women



Number of gender-tagged projects

From inputs to OUTCOMES



People benefitting from **greater gender equality**, of which (%) from actions that expand and enable economic opportunities



Beneficiaries in IDA countries of jobfocused interventions From outputs to OUTCOMES



New or better jobs, of which (%) for women and youth





New Results Indicators shed light on IDA21's outcomes in critical areas



PREPARING FOR THE NEXT PANDEMIC

People benefitting from strengthened capacity to prevent, detect, and respond to health emergencies.



SAFEGUARDING HABITATS

Hectares of terrestrial and aquatic areas under enhanced conservation and management.



MOBILIZING DOMESTIC RESOURCES

Countries with tax revenues-to-GDP ratio at or below 15% (including social security contributions) that have increased collections, considering equity.



ACCELERATING THE DIGITAL REVOLUTION

People using digitally enabled services.



CROWDING IN THE PRIVATE SECTOR

Private capital enabled.



ASSISTING DISPLACED COMMUNITIES

Displaced people and people in host communities provided with services and livelihoods.



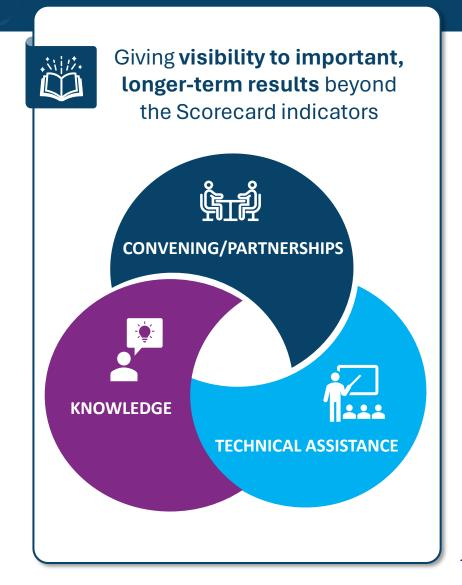
MITIGATING THE LOOMING DEBT CRISIS

Reforms toward debt sustainability.





Results Narratives trace how the WGB's support for institutions, policies, and market creation contribute to better development outcomes





Responds to IEG's caution that quantitative indicators alone "leave the institution with major blind-spots, notably on its contributions with analytical work and advisory, convening, advocacy, and standard-setting." ¹



One for each Outcome Area updated annually, all Results Narratives will include **IDA country examples**



Evidence-based narratives, using a standard approach, informed by expert consultations

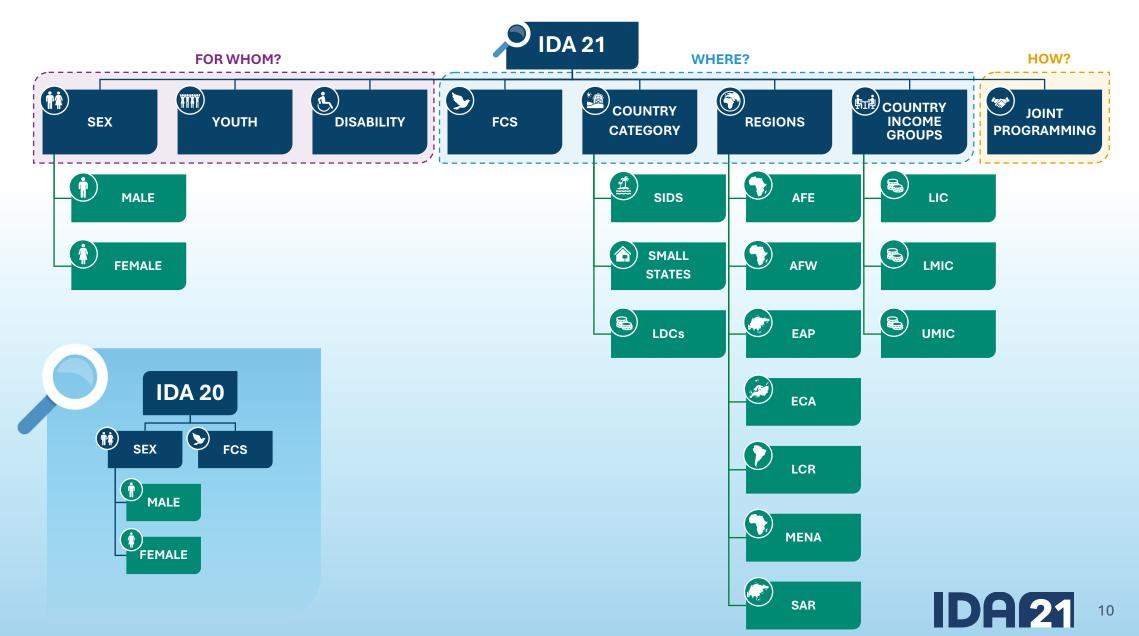


Methodology for Results Narratives **currently under development**





The Scorecard will disaggregate IDA results by eight variables, offering greater transparency on who benefits, where benefits are realized, and how they are achieved





We are preparing to use the Scorecard as a managerial tool.

Using more and better data for timely course-correction and greater outcomes

Example LEARNING POVERTY Countries with highest share of learning poverty with low Bank support Are results growing where they are most needed? High learning poverty 30 40 50 60 70 Learning poverty by country (Low, 0 to 100, high) This illustrative example applies to the Bank, but the rationale is also relevant to IFC/MIGA Increasing our ability to understand the difference we make and how to amplify it



Stepping-up our capacity to produce analytics to improve accountability and selectivity



Using more and better data to improve **learning and evidence-based decision-making**



Updated guidance and training for staff and clients is being drafted to support Scorecard implementation as a management tool.

