# FEEDING THE WORLD WITHOUT GMOS

### ENVIRONMENTAL WORKING GROUP MARCH 2015

Emily Cassidy, EWG Research Analyst



www.ewg.org 1436 U Street N.W., Suite 100 Washington, D.C. 20009



# Contents

- 3 The challenge
- **4** Why GE crops don't contribute to food security
- **4** What would work to boost the global food supply
- **6** The unfulfilled promise of genetic engineering
- 8 Rethinking GE crops
- **9** Conclusion
- 9 References

Funding support for this report was provided by the Just Label It campaign.

**Cover Photo Courtesy** ID 40948665 © Djembe | Dreamstime.com



www.ewg.org

**Editor** Nils Bruzelius

#### Designers

**Print Layout** Aman Anderson

Web Layout Taylan Yalniz

**Graphics** Katie Peacor

#### **About EWG**

The Environmental Working Group is the nation's most effective environmental health research and advocacy organization. Our mission is to conduct original, game-changing research that inspires people, businesses and governments to take action to protect human health and the environment. With your help – and with the help of hundreds of organizations with whom we partner – we are creating a healthier and cleaner environment for the next generation and beyond.

Reprint Permission To request reprint permission, please email a completed request form to permissionrequests@ewg.org

HEADQUARTERS 1436 U Street N.W., Suite 100 Washington, D.C. 20009 (202) 667-6982

CALIFORNIA OFFICE 2201 Broadway, Suite 308 Oakland, CA 94612

MIDWEST OFFICE 103 E. 6th Street, Suite 201 Ames, IA 50010

SACRAMENTO OFFICE 1107 9th Street, Suite 625 Sacramento, CA 95814

# FEEDING THE WORLD WITHOUT GMOS

#### By Emily Cassidy, EWG Research Analyst

rowing food is essential to our survival, but agriculture takes a major toll on the environment. In the coming decades, humanity will face the challenge of increasing food supplies for a burgeoning population while reducing food production's impact on the planet's land, water, and air.<sup>1</sup> Biotech companies and proponents of conventional, industrial agriculture have touted genetically engineered crops (often called GE or GMOs) as the key to feeding a more populous, wealthier world,<sup>2</sup> but recent studies show that this promise has fallen flat. To date, genetically engineered crops have not substantially improved global food security. Meanwhile, strategies that take advantage of what we already know about using resources and crops more efficiently have shown the potential to double food supplies while reducing agriculture's environmental impact.

# THE CHALLENGE

Pressure on the world's food supply is intensifying as a result of population growth, changing diets and government policies promoting biofuels. Researchers estimate that by 2050 the demand for food will be twice what it was in 2005.<sup>3</sup> One big driver of this trend is that as people get richer, they buy more meat, and producing meat requires huge quantities of crops such as corn and soy for animal feed.

Food production occupies about 40 percent of Earth's land area and uses more fresh water than any other human activity.<sup>1</sup> Cutting down forests, plowing up grasslands and draining aquifers to grow still more food would have disastrous environmental effects and ultimately threaten the planet's life support system.

Biotech industry groups and advocates of conventional, industrial agriculture have heavily promoted the notion that genetically engineered crops are the key to increasing crop yields. These are novel varieties created in the laboratory using biotechnology to directly modify a plant's genetic makeup by inserting new genes – often from other species. Traditional crossbreeding, by contrast, relies on sexual reproduction to combine the genes of related species to introduce or enhance desirable characteristics.



Global crop yields have increased just 20 percent in the past 20 years,<sup>4</sup> so doubling the food supply in less than 50 years will likely be one of the greatest challenges of the 21<sup>st</sup> century. Proponents of GE crops claim that they are essential to "feed the world," but recent evidence indicates that so far, GE crops have not increased crop yields enough to significantly contribute to food security.

In recent decades, in fact, the dominant source of yield improvements has been traditional crossbreeding, and that is likely to continue for the foreseeable future.<sup>5</sup> Relying on genetic engineering to double food supplies by 2050 would require a huge leap in biotechnology and doubling the recent yield trends of crops.

Policymakers and industry seeking to expand the global food supply should instead explore how to make more efficient use of existing resources and the food we already grow, without causing harm to the environment.

### WHY GE CROPS DON'T CONTRIBUTE TO FOOD SECURITY

Much of the investment in genetic engineering has been spent on crops that do very little to expand the global food supply. Globally, corn and soybeans account for about 80 percent of the land area devoted to growing genetically engineered crops,<sup>6</sup> and both are overwhelmingly used for animal feed and biofuels. Most of the investment in GE crops ends up feeding cows and cars, not people. Moreover, seed companies' investment in improving yields in already high-yielding areas does little to improve food security; it mainly helps line the pockets of seed and chemical companies, large-scale growers and producers of corn ethanol.

The narrative that GE crops will help feed the world ignores the fact that hunger is mostly the result of poverty. It is true that about 70 percent of the world's poor are farmers<sup>7</sup> and that improving their crop yields could help raise them out of poverty, but what truly limits the productivity of small farmers is the lack of basic resources such as fertilizer, water and the infrastructure to transport crops to market.

If Big Ag companies truly want to guarantee that poor farmers can feed themselves, the cheapest way would be to ensure that they have the right mix of fertilizers and to help with infrastructure improvements such as roads to market. In regions such as Africa, farmers can only afford a tenth of the fertilizer recommended for their crops.<sup>8</sup> Industrysupported research found that it can take more than \$100 million to research and develop<sup>9</sup> a single genetically engineered variety, money that would be better spent to address the factors that frequently limit crop yields. By comparison, it typically costs only about \$1 million to develop a new variety by traditional breeding techniques.<sup>10,11</sup> In Africa, moreover, traditional crossbreeding has so far outperformed genetic engineering in improving crops' drought tolerance and efficiency of resource use.

## WHAT WOULD WORK TO BOOST THE GLOBAL FOOD SUPPLY

There are a number of proven, common-sense strategies that can be put to work with minimal environmental impact:

### **Resource Use**

American growers use a lot of fertilizer. And corn, over 85 percent of which is genetically engineered, requires more fertilizer than almost any other crop, while contributing little to the food supply.<sup>12</sup> Overfertilizing also leads to water quality problems and increased emissions of nitrous oxide, a greenhouse gas 300 times more potent than carbon dioxide.

### **Smarter use of fertilizers**



Smarter use of fertilizers would have the dual benefits of increasing the food supply in places that need it most while reducing the damage done to water and air quality. If the fertilizer were used in places with nutrient-poor soils where it would have the greatest impact, instead of over-fertilizing industrial-scale farms in rich countries, global production of major cereals could be increased by 30 percent.<sup>13</sup>


### **Reducing food waste**

By weight, a third of all food grown around the world – accounting for a quarter of calories – goes uneaten, according to the United Nations' Food and Agriculture Organization.<sup>14</sup> The food is scrapped before it reaches market or is thrown away at home. In theory, eliminating all food waste in fields, at grocery stores and at home could increase the global calorie supply by 33 percent.

In the United States, the situation is even worse. About 40 percent of America's food production – 60 million metric tons a year worth an estimated \$162 billion<sup>15</sup> – goes to waste. That amounts to about 1,500 calories of discarded food per person each day<sup>16</sup> – enough to feed 170 million people a 2,700-calorieper-day diet. Reducing waste by just 30 percent would yield enough calories to feed about 50 million people, the same number as live in food-insecure households in the U.S.<sup>17</sup>

Most food waste in the United States and Europe occurs at home or in restaurants and supermarkets. Tossing food is not only a waste of money, it also takes a significant environmental toll: 31 percent of U.S. cropland and 25 percent of U.S. fresh water consumption goes to grow that uneaten food.<sup>16</sup>

### **Eliminating food waste**




In developing countries, about a third of all food goes to waste, but most of this happens on the farm or is due to lack of storage or inability to get the food to market.<sup>18</sup> Improving infrastructure such as roads, transportation, and storage facilities is essential to reducing food waste in developing countries. Being able to get food to market and store it until it's needed is crucial to increasing the incomes of poor, small farmers.

## **Reversing biofuels incentives**

Using food crops to make biofuels takes calories out of the food system. In 2010, about 5 percent of the calories grown globally were used to make biofuels.<sup>19</sup> In the United States, about 40 percent of corn production goes to produce corn ethanol, largely driven by the federal mandate to blend it into vehicle fuel under the Renewable Fuel Standard.

### **Eliminating food-based biofuels**




Shifting crops used for biofuels back into food production could increase the global calorie supply by 8 percent, but in many countries the trend is in the opposite direction. They are increasing biofuels mandates, using food crops as feedstock and potentially exacerbating food security concerns. According to a recent analysis by the non-profit World Resources Institute, by 2050 biofuels mandates could consume the equivalent of 29 percent of all calories currently produced on the world's croplands.<sup>19</sup> Reversing course on food-based biofuels policies could alleviate the need to double the global calorie supply.

## **Changing diets**

Small changes in what we eat can lessen the burden on resources and potentially increase food availability. Today meat production occupies about three-quarters of all agricultural land, and on average it takes about 10 calories of animal feed to produce just one calorie of meat.<sup>12</sup> Shifting from grain-fed beef to a diet emphasizing chicken or grass-fed beef could reduce the amount of land devoted to growing animal feed such as corn and soy.

In an analysis published in 2013, the author found that in theory, shifting all crops grown for animal feed to human food could increase food availability by 54 percent.<sup>12</sup> Cutting global meat consumption in half could increase food supplies by 27 percent. In a less drastic scenario, calorie availability could increase by 20 percent if just the United States, western Europe and Brazil switched half of their animal feed and biofuels crops to human food.<sup>20</sup>

# Cutting global meat consumption in half



Reducing meat consumption in countries that eat large amounts, the U.S. among them, would also have health benefits, because eating large quantities of meat is associated with obesity,<sup>21</sup> heart disease<sup>22</sup> and some cancers.<sup>23,24</sup> Lowering the total calories we consume could also lessen the environmental burden of food production.

#### If everyone in the U.S., western Europe and Brazil cut meat consumption and biofuel production in half.



## THE UNFULFILLED PROMISE OF GENETIC ENGINEERING

Research on genetically engineered corn began in the 1970s, but it wasn't until the 1990s that GE corn and soybeans were commercialized for widespread use. Today, the most widely grown genetically engineered crops are corn, soybeans, canola, cotton and sugar beets. In 2010, corn and soybeans alone accounted for about 80 percent of the land area dedicated to genetically engineered crops.<sup>6</sup> According to the Center for Food Safety, about 75 percent of processed foods in American grocery stores contain GE ingredients.<sup>25</sup> Seed companies and proponents of industrial agriculture regularly claim that genetically engineered crops hold great potential to improve yields and stave off crop failures caused by crippling droughts and climate change. Yet the evidence of the past 20 years shows that they have fallen short of delivering these promised benefits.<sup>26</sup>

### The debate over crop yields

In Africa, GE crops have been unable to compete with traditionally bred varieties. In the United States, they have increased the use of Monsanto's Roundup herbicide, which led to the appearance of resistant "superweeds."<sup>27</sup> And in 20 years of U.S. experiments with GE corn and soy, they have not increased yields.<sup>28</sup> Recent data shows no yield difference between acres growing GE varieties and traditionally bred corn and soy.

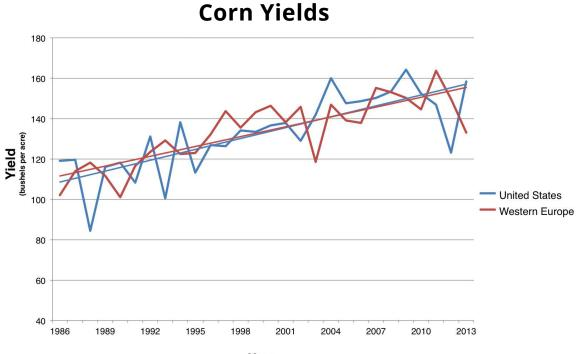
One recent paper found that average yields of genetically engineered corn in the United States from 1986 to 2011 were slightly lower than corn yields over the same period in western Europe, where GE crops aren't grown, although the difference was not statistically significant.<sup>28</sup> The paper was led by Jack Heinemann, a professor of genetics at the University of Canterbury in New Zealand.<sup>28</sup> More recent data from the United Nations Food and Agriculture Organization<sup>29</sup> for 2012 and 2013 (Figure 1) also show that yields are still are not significantly different.<sup>30</sup> Similarly, the trend from 1996 (when GE corn was first commercialized in the U.S.) to 2013 shows no significant difference in yield.<sup>31</sup>

Yield statistics for soybeans tell a similar story. Figure 2 shows no statistically significant difference between the U.S. and western Europe in average soybean yields from 1986 to 2013.<sup>32</sup> From 1996 to 2013 there was some divergence in the trend lines, but the differences still weren't significant.<sup>33</sup> Moreover, there is no indication that the rates of US yield improvements accelerated after 1996, when planting of GMO corn and soybeans increased dramatically.

Proponents of GE crops also claim that they will be better able to withstand drier climates, which will be

### FIGURE 1.

AVERAGE CORN YIELDS IN THE UNITED STATES AND WESTERN EUROPE, 1986-2013

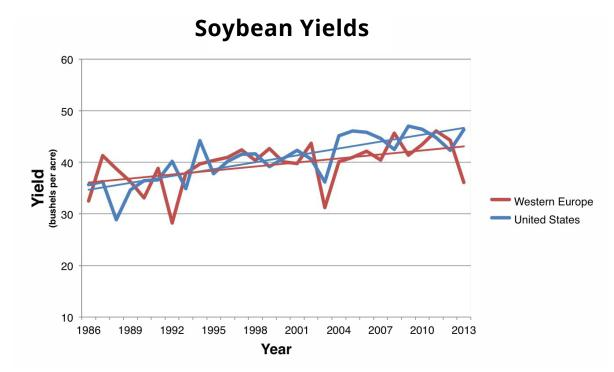


Year

Source data: United Nations Food and Agriculture Organization http://faostat3.fao.org/

### FIGURE 2.

### AVERAGE SOYBEAN YIELDS IN THE UNITED STATES AND WESTERN EUROPE, 1986-2013



Source data: United Nations Food and Agriculture Organization http://faostat3.fao.org/

essential to increasing food supplies on a warming planet. But it turns out that traditionally bred crops are outperforming GE crops in places where it matters most.

A recent case study described in Nature News in September 2014 highlighted efforts by the Drought-Tolerant Maize for Africa Project to improve crop yields in dry regions of the continent,<sup>8</sup> where drought can reduce yields by up to 25 percent. Since 2006, Nature News reported, researchers at the project have developed 153 new crop varieties using traditional breeding techniques and found that they had up to 30 percent better yields than genetically engineered varieties, even in nutrient-poor soils.<sup>8</sup>

A great variety of GE crops are being researched and commercialized today, and each may have different social and environmental effects. Genetic engineering's contribution to higher yields is difficult to disentangle from improvements achieved by traditional crossbreeding and changes in farm management practices. One recent study conducted by agricultural economists at a German University found that overall, genetic engineering has improved yields of certain crops by 22 percent,<sup>34</sup> but New Zealand geneticist Jack Heinemann said this meta-analysis did not properly control for confounding factors such as changes in farm management practices.<sup>35</sup> Over half of the studies used in the meta-analysis were based on GE cotton grown

### Herbicides and "superweeds"

In the United States, widespread adoption of GE corn and soy since 1996 has increased the use of Monsanto's Roundup, a herbicide that is primarily composed of the chemical glyphosate. From 1996 to 2011, glyphosate use increased by 527 million pounds, or about 11 percent.<sup>27</sup> That led to the appearance several species of glyphosate-resistant weeds. In an effort to control these "superweeds," the biotech industry has been genetically engineering still newer crops that withstand more toxic herbicides, posing new environmental and human health threats to farms and surrounding areas.


# **RETHINKING GE CROPS**

Genetically engineered crops are likely to remain a part of the food system, but they come with unintended environmental consequences and are far from being a silver bullet to meet the challenge of increasing food demand.

Crop yields have only increased about 20 percent in the past 20 years, so relying on yield improvements to double food supplies by 2050 would require not only a leap of faith but also a giant leap in biotechnology. According to research at the University of Minnesota, yields of major staple crops such as corn, wheat, rice and soybeans are not increasing fast

in India, and researchers at the International Food Policy Research Institute found that the yield increases there were much smaller than seed companies claimed. Increased fertilizer use. improved irrigation and other changes also helped increase cotton yields during this time.<sup>36</sup> Controlled field trials would be needed to determine whether these management practices were a factor.

**BETTER RESOURCE USE,** eliminating food waste, diet changes, biofuels policies **BUSINESS AS USUAL,** Traditional crossbreeding + GMOs



8

enough to meet the growing demand for food.<sup>37</sup> In order to double food supplies, the recent rate of yield improvements would have to roughly double.

In spite of the attention they have received, GE crops have not so far significantly contributed to food security. Although they cannot be ruled out as a part of the global food system, investments in these technologies should not overshadow traditionally bred varieties that are likely to drive much of the yield improvements for the foreseeable future.

Meeting global food demand will also require policymakers to explore how to make better use of what we already grow. Recent research shows that there are several important ways to more than double food availability and reduce agriculture's environmental footprint without counting on dramatic technological advances. These strategies include smarter use of fertilizers, reducing food waste and small changes in what we eat.

# CONCLUSION

Relying on increased yields from genetically engineered crops alone will fall short of meeting the future demand for food. It also diverts attention from more promising opportunities to improve food security. The alternative strategies of smarter resource use, improving the livelihoods of small farmers, reducing food waste and changing diets could double calorie availability and reduce the environmental burden of food production, all without relying on GE foods.

Seed companies and proponents of conventional, industrial agriculture say GE crops hold the key to feeding the world, but the evidence of the past 20 years does not support those claims. The world's resources would be better spent focusing on strategies shown to actually increase food supplies and reduce the environmental impact of production.

# REFERENCES

1. Foley, J.A. et al. (2011). Solutions for a Cultivated Planet. *Nature* **478** 337–42 http://www.nature.com/nature/ journal/v478/n7369/full/nature10452.html

- 2. Food Biotechnology: A Communicator's Guide to Improving Understanding. (2013). International Food Information Council Foundation. http://www. foodinsight.org/education/food-biotechnologycommunicator's-guide-improving-understanding
- 3. Tilman, D. et al. (2011). Global food demand and the sustainable intensification of agriculture. *PNAS http://www.pnas.org/content/108/50/20260*
- 4. Foley, J. A. (2011). Can We Feed the World and Sustain the Planet? *Scientific American http://www. scientificamerican.com/article/can-we-feed-the-world/*
- 5. Searchinger, T. et al. (2014). Crop Breeding: Renewing the Global Commitment. Washington, DC: World Resources Institute. <u>http://www.wri.org/publication/</u> <u>crop-breeding-renewing-global-commitment</u>
- 6. Barrows et al. (2014). Agricultural Biotechnology: The Promise and Prospects of Genetically Modified Crops. *Journal of Economic Perspectives*
- 7. IFAD (2013). Smallholders, food security and the environment. Rome, Italy: International Fund for Agricultural Development <u>http://www.ifad.org/climate/</u> resources/smallholders\_report.pdf
- Gilbert, N. (2014). Cross-bred crops get fit faster. *Nature* 513, 292 <u>http://www.nature.com/news/cross-bredcrops-get-fit-faster-1.15940</u>
- McDougall, Phillips. (2011). The cost and time involved in the discovery, development and authorisation of a new plant biotechnology derived trait. <u>https://croplife.org/ wp-content/uploads/2014/04/Getting-a-Biotech-Crop-to-Market-Phillips-McDougall-Study.pdf</u>
- 10. Gurian-Sherman, Doug "Plant Breeding vs. GMOs: Conventional Methods Lead the Way in Responding to Climate Change" *Civil Eats* October 10, 2014 http:// civileats.com/2014/10/10/plant-breeding-vs-gmosconventional-methods-lead-the-way-in-responding-toclimate-change/
- 11. Goodman, M. (2002). New sources of germplasm: lines, transgenes, and breeders. North Carolina State University, Raleigh, NC <u>http://www.cropsci.ncsu.edu/</u> maize/publications/NewSources.pdf
- Cassidy et al. (2013). Redefining agricultural yields: from tonnes to people nourished per hectare. *Environmental Research Letters* <u>http://iopscience.iop.org/1748-</u> <u>9326/8/3/034015</u>
- 13. <u>Mueller, N. D. et al. (2012). Closing yield gaps through</u> <u>nutrient and water management. *Nature*</u>
- Lipinski, B. et al. (2013). "Reducing Food Loss and Waste." Washington, DC: World Resources Institute. http://www.wri.org/sites/default/files/reducing\_food\_ loss\_and\_waste.pdf

- Nixon, Ron "Food Waste Is Becoming Serious Economic and Environmental Issue, Report Says" New York Times Feb 25, 2015 http://www.nytimes.com/2015/02/26/ us/food-waste-is-becoming-serious-economic-andenvironmental-issue-report-says.html
- 16. Reich, A. H. & Foley, J.A. "Food Loss and Waste in the US: The Science Behind the Supply Chain." April, 2014 <u>https://www.foodpolicy.umn.edu/policy-summaries-</u> and-analyses/food-loss-and-waste-us-science-behind-<u>supply-chain</u>
- Gunders, D. (2012). Wasted: How America Is Losing Up to 40 Percent of Its Food from Farm to Fork to Landfill. Natural Resources Defense Council Issue Paper.
- FAO. (2011). Global food losses and food waste Extent, causes and prevention. Rome, Italy.
- Searchinger, T. and R. Heimlich. (2015). "Avoiding Bioenergy Competition for Food Crops and Land." Washington, DC: World Resources Institute. http://www. wri.org/publication/avoiding-bioenergy-competitionfood-crops-and-land
- 20. West, P. et al. (2014). Leverage points for improving global food security and the environment. *Science* <u>http://www.sciencemag.org/content/345/6194/325</u>
- 21. Wang, Y. and Beydoun, M. A. (2009). Meat consumption is associated with obesity and central obesity among US adults *Int. J. Obesity* **33** 621–8
- 22. Pan, A. et al. (2012). Red meat consumption and mortality: results from 2 prospective cohort studies *Arch. Intern. Med.* **172** 555
- 23. Larsson, S. and Wolk A. (2012). Red and processed meat consumption and risk of pancreatic cancer: metaanalysis of prospective studies *Br. J.Cancer* 106603–7
- 24. Tavani, A. et al. (2000). Red meat intake and cancer risk: a study in Italy *Int. J. Cancer* **86** 425–8
- 25. Center for Food Safety "About GE Foods" Accessed online March 2, 2015 <u>http://www.centerforfoodsafety.</u> org/issues/311/ge-foods/about-ge-foods#
- 26. Gurian-Sherman, Doug. (2009). Failure to Yield: Evaluating the Performance of Genetically Engineered Crops. Union of Concerned Scientists: http://www. ucsusa.org/food\_and\_agriculture/our-failing-foodsystem/genetic-engineering/failure-to-yield.html
- 27. Benbrook, C. M. (2012). Impacts of genetically engineered crops on pesticide use in the US--the first sixteen years. *Environmental Sciences Europe*, *24*(1), 1-13.
- 28. Heinemann et al. (2014). Sustainability and innovation in staple crop production in the US Midwest. *International Journal of Agricultural Sustainability*

- 29. FAOSTAT (2015). Production Statistics. United Nations Food and Agriculture Organization. Accessed online February 9, 2015 <u>http://faostat3.fao.org/download/Q/ QC/E</u>
- 30. A two-tailed t-test of corn yield statistics from 1986 to 2013 results in a p-value greater than 0.5.
- 31. A two-tailed t-test of corn yield statistics from 1996 to 2013 results in a p-value greater than 0.5.
- 32. A two-tailed t-test of soybean yield statistics from 1986 to 2013 results in a p-value greater than 0.2.
- 33. A two-tailed t-test of soybean yield statistics from 1996 to 2013 results in a p-value greater than 0.1.
- 34. Klümper W., Qaim M. (2014). A Meta-Analysis of the Impacts of Genetically Modified Crops. PLoS ONE 9(11): e111629. doi:10.1371/journal.pone.0111629
- 35. Heinemann, Jack (2014). "Correlation is not causation." *RightBiotech* http://rightbiotech.tumblr.com/ post/103665842150/correlation-is-not-causation
- 36. IFPRI (2012). Measuring the Contribution of Bt Cotton Adoption to India's Cotton Yields Leap <u>http://www.ifpri.</u> org/sites/default/files/publications/ifpridp01170.pdf
- Ray, D. K. (2013). Yield Trends Are Insufficient to Double Global Crop Production by 2050. PLoS ONE 8(6) doi:10.1371/journal.pone.0066428